



The Truth about OSHA's Updated Fall Protection Standards

Atlanta Workplace
Georgia International Convention Center
Friday February 28, 2020


Learning Objectives

- Fall Protection
 - Why
 - Regulations
 - Updated Standards
 - System Requirements

Innovative Engineering, Inc.



- Scott L. Weiland PE
 - BSCE University of Michigan
 - Graduate Studies:
 - San Jose State University
 - Georgia Institute of Technology
 - Articles:
 - Structure Magazine Building Façade Inspection Part I & II
 - Georgia Engineer Building façade Inspection Part I & II
 - AlA Design Equilibrium Building Façade Inspection
 - BOMA Georgia Insight magazine Falling Building Façade Closes Atlanta Streets



Innovative Engineering, Inc.



- James T. Boatright PE
 - BSCE, Virginia Military Institute
 - Professional Engineer (PE)
 - OSHA Qualified Fall Protection
 Engineer
 - ICRI Board Member



Lunch Atop a Skyscraper





1932 2011

OSHA – Employer Requirements




1970

Worker Rights

- Right to a safe and healthful workplace
- Right to know about hazardous chemicals
- Right to information about injuries and illnesses in your workplace
- Right to complain or request hazard correction from employer
- Right to training
- Right to hazard exposure and medical records
- Right to file a complaint with OSHA
- Right to participate in an OSHA inspection
- Right to be free from retaliation for exercising safety and health rights

OSHA Standards

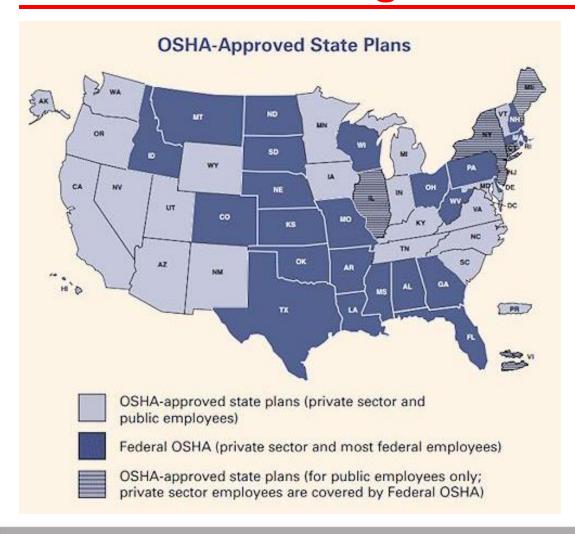




OSHA 1910 – General Industry

OSHA 1926 – Construction

Worker Coverage



Who is covered?

- Private Workers
- State & Local Government Workers Covered by Approved State Plan
- Federal Workers Covered by a Federal Agency program

Who is not?

- State & Local Government Workers
- Self-Employed
- Immediate Family Members of Farm Employers
- Workplace Hazards Regulated by Another Federal Agency

2017 OSHA Update

Updates


- Fall Protection Options
- Align with 29 CFR Part 1926 Construction
- Ladders
- Rope Descent Systems (RDS)
- Scaffolding
- Connection Equipment
- Falling Objects
- Outdoor Advertising/Billboards
- Low Slope Roofs
- Training & Retraining

Timeline

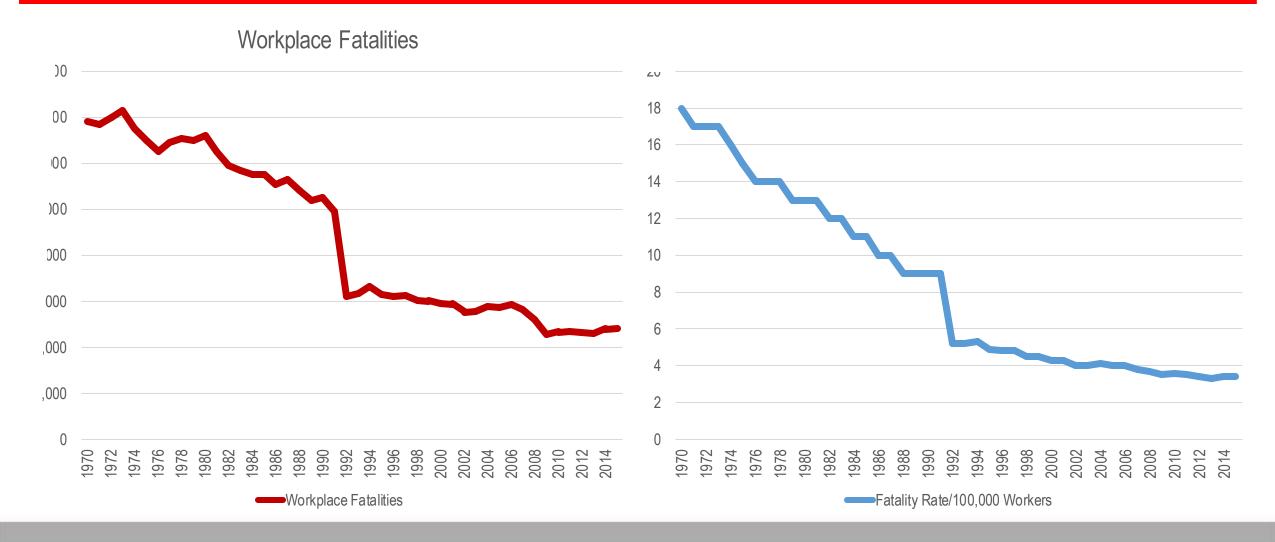
- January 17th, 2017 New rules become effective.
- May 17th, 2017 Fall Hazard Training
- November 20th, 2017 Rope Descent System (RDS) anchors inspected & certified
- November 19th, 2018
 - New Ladders >24 ft Personal Fall Arrest or Ladder Safety System
 - Existing Ladders > 24 ft Cage, Well, Personal Fall Arrest or Ladder Safety System
- November 18th ,2036 All ladders > 24 ft Personal Fall Arrest or Ladder safety System

Other Standards

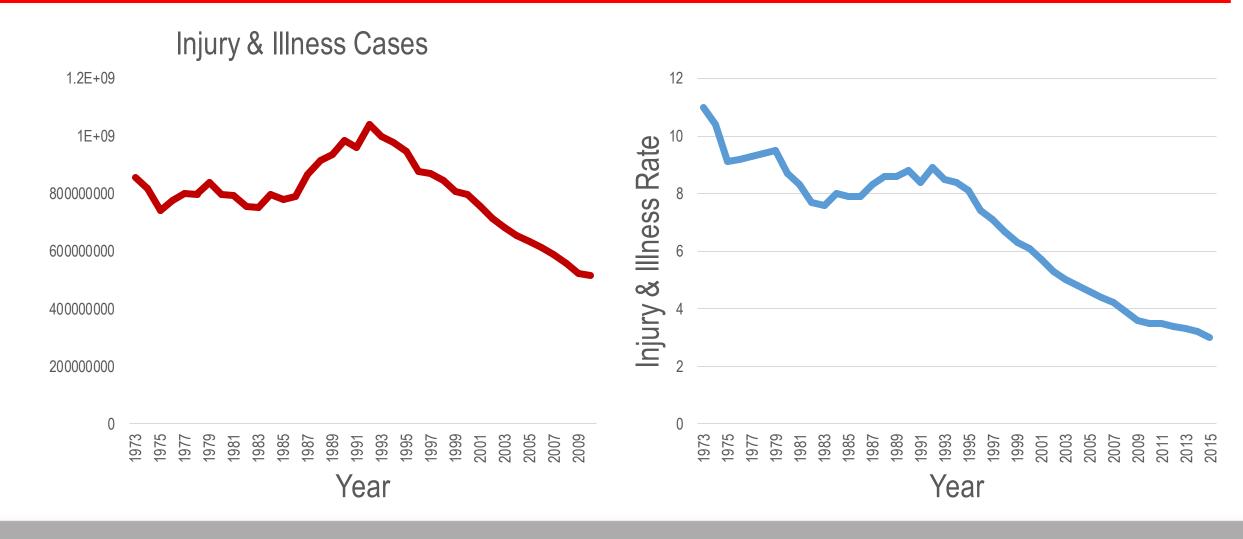
- IBC
 - Design load
 - Test Load & Duration
- ANSI/ASSE Z359 Fall Protection Standards (Voluntary)
- IWCA I14.1 Window Cleaning Safety (Withdrawn)
- ASME A120.1 Safety Requirements for Powered Platforms and Traveling Ladders and Gantries for Building Maintenance



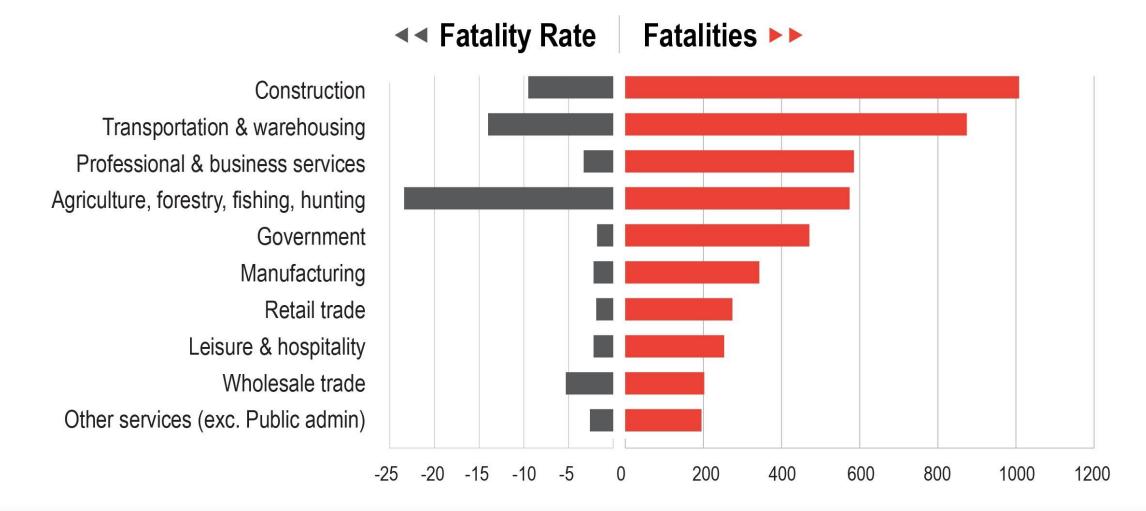
Worker Fatality Statistics



Workplace Injury & Illness Statistics



2018 Fatal Work Injuries by Industry Sector



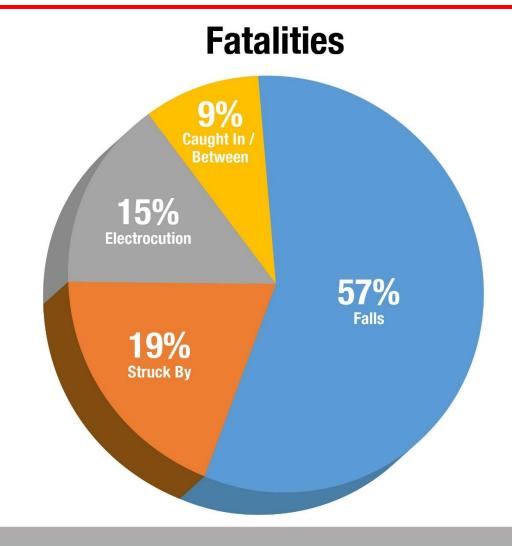
Construction Fatal Four












Death from Falls



Managed Fall Protection Program

- Policy
- Program
 - Responsibilities
 - Training
 - Hazard Survey
 - Hazard Elimination & Control
 - Rescue
 - Incident Investigation
 - Program Evaluation



Policy Makers

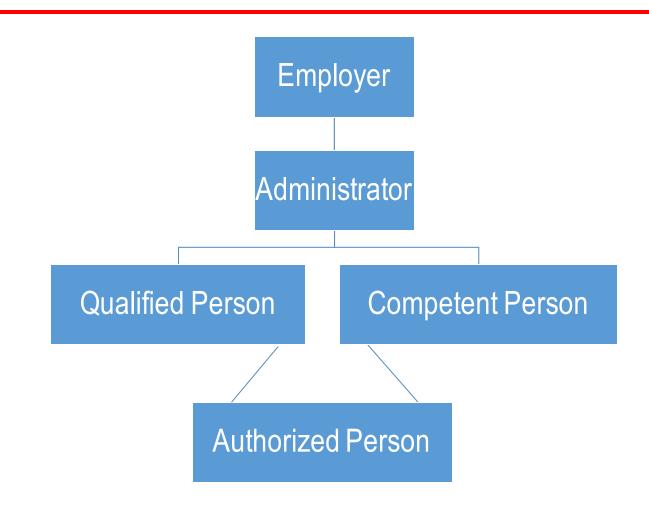
Responsibilities - Owner

- Hazards to own employees
- Hazards to other employees not created by tenant or contractor
- Disclosure of known hazards
 - Asbestos
 - Mold
 - Lead
- Permanent fall protection & davits
- Architect/Engineer Safe Design




Responsibilities

- Employer
- Program Administrator
- Qualified Person
- Competent Person
- Authorized Person
- Competent Rescuer
- Authorized Rescuer
- Trainer




Training

- Nature of Fall Hazards
- Fall Protection Options
- Procedures for installing, inspecting, using, disassembling, storing, and maintaining equipment.
- Limitations and Capabilities of Equipment.
- Employees Role
- Retraining



Fall Hazard Survey

- Unprotected
 - Sides or Edges
 - Floor or Roof Openings
 - Wall Openings
- Triggers
- 100% Coverage
- Fall Clearance
 - Vertical
 - Swing



Hazard Analysis - Fall Protection Triggers

Walking/Working Surface	General Industry	Construction
Aerial Lifts	All	All
Dangerous Equipment	All	All
Fixed Ladders	24 ft.	24 ft.
Holes (Including Skylights)	All	All
Scaffolds (Supported or Suspended)	10 ft.	10 ft.
Steel Erection (General)	n/a	15 ft.
Steel Erection (Connectors, Controlled Decking Zone)	n/a	2 Stories or 30 ft.
Unprotected Edge	4 ft.	6 ft.
Wall Opening	4 ft.	6 ft.


Note: Above table in not all inclusive.

Hazard Elimination & Control



Most Effective

Least Effective



Fall Protection - Eliminate






Window Washing

Light Bulbs

Fall Protection - Eliminate






Ground Supported Equipment

Interstitial Space

Fall Protection - Prevent





Parapet



Portable Guardrail

Fall Protection - Prevent





Cover Skylight

Fall Protection - Prevent/Control




Travel Restraint




Netting

Fall Protection - Control



Fall Arrest - Self Retracting Lifeline




Fall Arrest – 6 Ft. Shock Absorbing Lanyard

Fall Protection - Warn



Warning Line



Safety Monitor

Fall Protection – Specific Requirements



What's Wrong with this Picture?

Ladders OSHA 1910.23

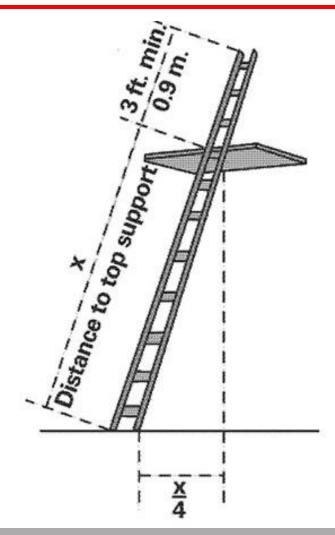
- Two Categories
 - Portable
 - Fixed
- Requirements
 - 3 points of contact while ascending and descending.
 - Keep belt buckle inside the rails.





Portable Ladder Set-up Requirements

- Ladder at 75 degrees (4 to 1)
- Side rails 3ft above upper level
- Secure at top and bottom
- Stable and level surfaces
- Manufacturer recommendations
- If unsafe tag "Do Not Use" and remove from service.



Fixed Ladder Requirements

- Side rails extend 42 inches above landing.
- Rest/Landing Platforms
 - Cages & Wells: 50 ft. max.
 - Ladder Safety System & PFAS: 150 ft. max.
- Ladders extending more than 24 ft.:

Installed	Cage	Well	PFAS	Ladder Safety System
New Ladders < 11/19/2018				
New Ladders <u>></u> 11/19/2018	Ø	Ø		
All Ladders > 11/18/2036	Ø	Ø		



Guardrail Requirements

Top Rail

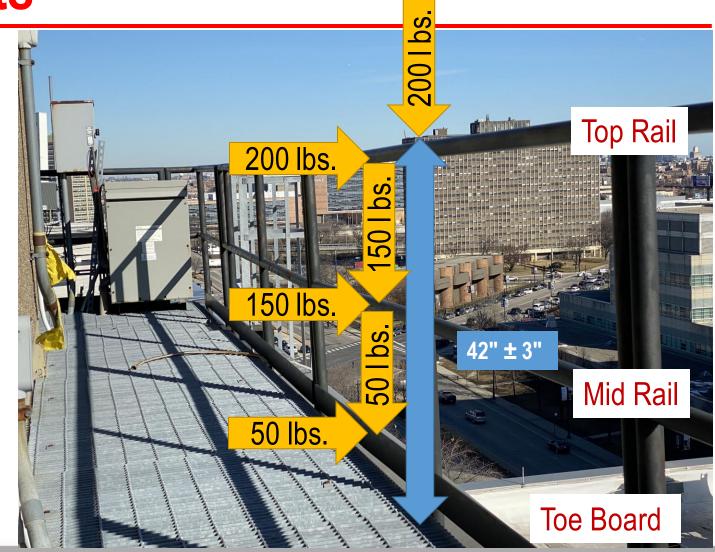
- 42" + 3" Tall
- 1/4" Minimum Diameter or Thickness
- 200 lb. Force Outward or Down

Mid-Rail

- Midway between top edge and walking/working surface.
- 1/4" Minimum Diameter or Thickness
- 150 lb. Force Outward or Down

Toe Board

- 3 ½" Tall Minimum
- ¼" Above walking/working surface maximum
- 50 lb. Force Outward or Down




Hole Cover Requirements

- < 4 ft. above lower level (6 ft. Construction)
 - Covers
 - Guardrails
- > 4 ft. above lower level (6 ft. Construction)
 - Covers
 - Guardrails
 - Travel Restraint System
 - Personal Fall Arrest System

Covers

- Support twice weight of employee, tools, and materials.
- Secured in place
- Color coded or marked "Hole" or "Cover



Fall/Travel Restraint

Anchorage


- Rated for 3,000 lbs. per attached.
- Design by a qualified person with a safety factor of 2.

Body Support

- Body Belt
- Body Harness

Connector

• Lanyard - Prevents worker from reaching edge.



Fall Arrest ABCD's

Anchorage

- Rated for 5,000 lbs.
- Designed with 2 to 1 factor of safety by a qualified person.

Body Support

Body Harness, body belts are prohibited.

Connectors

Lanyard & Connections

Deceleration Device (On Lanyard)

• Arrest fall within 3 1/2 ft.



Self-Retracting Lifeline

Class A

- Max. arrest distance of 24 inches.
 - Typically weighs 1 to 3 lbs.
 - Typically extends 6 to 9 feet.

Class B


- Max. arrest distance of 54 inches.
 - Heavier
 - Typically extends up to 200 feet



Horizontal Lifelines

Qualified Person

- Design
 - Catenary
 - 2:1 Safety Factor
- Supervise installation
- Supervise use.



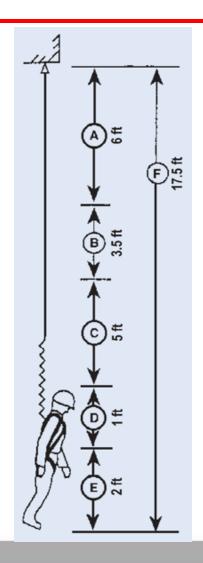
Clearance

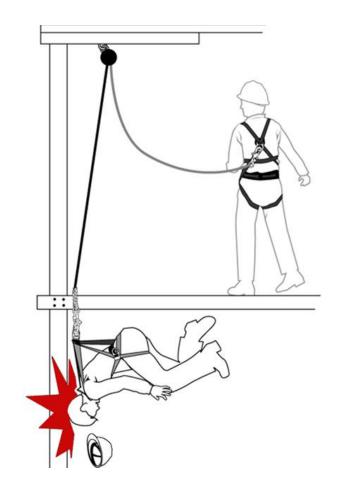
1. Vertical Fall

- A. Free Fall: 6 ft. max.
- B. Deceleration Distance: 3 ½ ft.
- C. D-Ring Height: 5 ft.
- D. Harness Stretch: 1 ft.
- E. Safety Factor: 2 ft.
- F. Total Clearance Required: 17 ½ ft.

2. Swing Fall


A. Pendulum affect





Positioning System

- Free fall < 2 feet.
- Anchor Load Rating (Greater of)
 - 2 x Impact Load
 - 3000 lbs.
- Connecting Assemblies
 - Rated for 5,000 lbs.
 - Proof Tested for 3,600 lbs.
 - Inspected prior to each use.
- Additional fall protection required



Safety Net Requirements

Installation

- ≤ 30 ft below WWS
- Sufficient clearance below net

Mesh openings

- $\leq 36 \text{ in}^2$
- ≤ 6 in per side and on center

Strength

- Border Rope ≥ 5,000 lb. breaking strength
- 400 lb. Sand-bag drop ≥ 42 in

Vertical Distance from WWS to Net	Minimum Horizontal Distance
Up to 5 feet	8 feet
More than 5 feet up to 10 feet	10 feet
More than 10 feet	13 feet



Work Zones on Low-slope Roofs

All Work Zones

- Guardrail
- Safety Net
- Travel Restraint
- PFAS
- ≥ 15 ft
 - Designated Area
- Safe access to work zones



Work on Low-slope Roofs - Temporary and Infrequent

Temporary

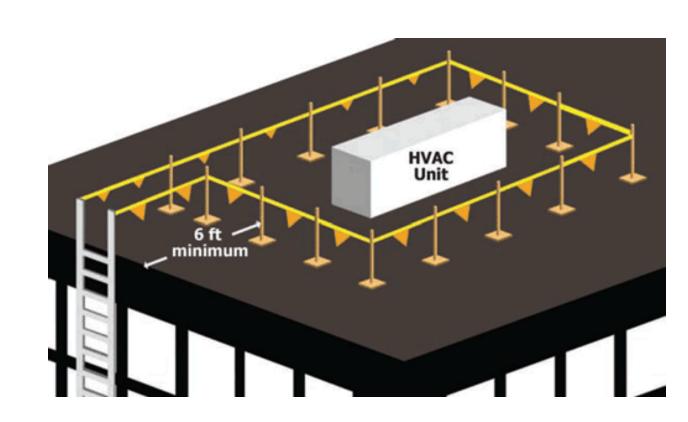
- Simple Task
- ≤ 2hrs to complete
- Infrequent
 - Performed on occasion
- < 6 ft.
 - Fall protection required
- 6 ft to 15 ft
 - May use designated area
- ≥ 15 ft
 - No fall protection needed with work rule.



Designated Area Requirements

Remain within Designated Area

- Access Path
 - Formed by two warning lines
 - Block path when not in use
- Warning Line
 - Rope, Wire, Tape, or Chain
 - 200 lb. Minimum Breaking Strength
 - \geq 34 in \leq 39 in above WWS
 - Visible ≥ 25 ft and within DA
 - Flagging ≤ 6ft apart



Rope Descent System Requirements

• Limited to ≤ 300 ft unless

- Not feasible by other means
- Other means pose greater hazard

Anchors

- Rated to 5,000 lbs.
- Certified by 11/20/2017

Body Support

- Harness, Lifeline, PFAS
- Bosuns chair ≥ 300 lbs.

Connector

- Min. Rating ≥ 5,000 lbs.
- Proof Test to 3,600 lbs.



Industrial Rope Access

- IRA technicians exempt from:
 - 300 ft rule
 - Using designated anchors
- IRA Technicians can ascend and descend
- More training than RDS.



Protection from Falling Objects OSHA 1910.28(c)

- Head Protection (Hardhat)
- Guardrail with Toeboards or Screens
- Canopy Structures
- Barricade area into which objects can fall



Learning Objectives

- Fall Protection
 - Why
 - Regulations
 - Updated Standards
 - System Requirements

Questions?

Scott L. Weiland PE

Innovative Engineering Inc. 3380 Trickum Road Bldg. 500, Suite 100 Woodstock, Georgia 30188 sweiland@ieiusa.com 770-517-5507 Ext. 202

James T. Boatright PE

Innovative Engineering Inc. 3380 Trickum Road Bldg. 500, Suite 100 Woodstock, Georgia 30188 sweiland@ieiusa.com 770-517-5507 Ext. 203